

D

D-51

D-52

D-53

D-53

D-54

D-56

D-56



Digimatic Caliper



Digimatic Height Gages



Linear Height











Vernier Depth Gage

Depth Gage

Dial Depth Gage

Extension Bases

Tire Tread Depth Gage

Depth Base Attachment

ABSOLUTE Digimatic/Dial Depth Gage

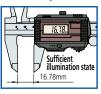
SuperCaliper

SERIES 500 — No battery or origin reset needed for IP67 digital caliper

FEATURES

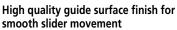
• With no annoying origin restoration necessary, a measurement can be started any time and there is no restriction on operating speed.

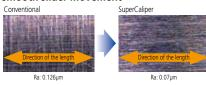







- World's unique* solar-powered
 SuperCaliper that is eco-friendly with no battery
 - *According to Mitutoyo research in January, 2005
- The impact resistance of the display unit has been increased for improved usability in workshop conditions.
- IP67 protection assures waterproof reliability.
- This SuperCaliper uses components that do not contain harmful substances and is compatible with RoHS Directives.







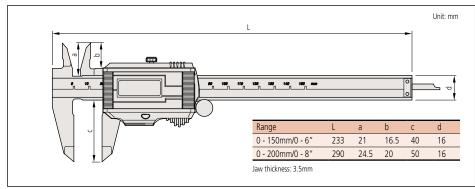
SPECIFICATIONS

Metric		
Range	Order No.	Remarks
0 - 150mm	500-776	with data output
0 - 150mm	500-774	w/o data output
0 - 200mm	500-777	with data output
0 - 200mm	500-775	w/o data output

Inch/Metric	

Range	Order No.	Remarks
0 - 6"	500-786	with data output
0 - 6"	500-784	w/o data output
0 - 8"	500-787	with data output
0 - 8"	500-785	w/o data output

DIMENSIONS











(Refer to page VIII for details.)



(Refer to the page VIII for details.)

Technical Data

Accuracy: ±0.02mm (excluding quantizing error)
Resolution: 0.01mm or .0005 "/0.01mm

Repeatability: 0.01mm

Display: LCD

Scale type: ABSOLUTE electromagnetic linear encoder

Max. response speed: Unlimited
Battery: Solar battery*
Dust/Water protection level: IP67

*Can be used continuously above 60lux ambient illumination.

Functions

Origin-set, inch/mm conversion (inch/mm models)
Alarm: Counting value composition error

Optional Accessories

05CZA624: SPC cable with data switch (1m) **05CZA625**: SPC cable with data switch (2m)

02AZD790A: SPC cable for U-WAVE w/ data switch (160mm)

IP67 protection level

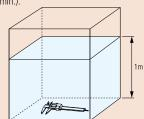
Level 6: Dust-tight

No ingress of dust.

Level 7: Protected against the effects of temporary

immersion in water.

Ingress of water in quantities causing harmful effects shall not be possible when the enclosure is temporarily immersed 1 meter in water under standardized conditions of pressure and time (30 min.).



About the charge function (SuperCaliper)

The minimum illumination required in the uncharged state is 60lux. As shown in the table 'JIS Z 9110 Artificial Illumination Intensity Standard', this SuperCaliper can be used with confidence in a normal work environment.

The charge function allows the operator to use this SuperCaliper without interrupting work even if the ambient illumination is temporarily insufficient.

- In the fully charged state this SuperCaliper can operate for approximately an hour in an environment of 50lux illumination (less than the minimum necessary illumination intensity).
- The time necessary for full charge differs, depending on the charging conditions. If this SuperCaliper is left unused in an illumination of 500 lux (usual for manufacturing environments), it takes approximately one hour to reach full charge.

ABSOLUTE Solar Caliper


SERIES 500 — No battery or origin reset needed

(Refer to page VIII for details.)

Mitutoyo's Absolute Solar Digimatic Caliper retains its origin point even if the display turns off for the entire life of the caliper. At 60 Lux and adove the ABSOLUTE solar caliper is turned on ready to start measurement.

FEATURES

- No more repeated zero setting caused by a shortage of light intensity.
- Hard-coated solar panel for safe operation.
- No fear of overspeed errors.





Accuracy: ±0.02mm (excluding quantizing error) 0.01mm or .0005"/0.01mm

Repeatability: 0.01mm Display: LCD

Scale type*: ABSOLUTE electrostatic linear encoder

Max. response speed: Unlimited

Battery: Solar battery*
*Can be used continuously above 60lux ambient illumination.

Functions

Origin-set, Data hold, Data output, inch/mm conversion (inch/

mm models)

Alarm: Counting value composition error

Optional Accessories

959143: Data hold unit

SPC cable with data switch (1m) 959150: SPC cable with data switch (2m)

02AZD790A: SPC cable for U-WAVE w/ data switch (160mm)

SPECIFICATIONS

Metric

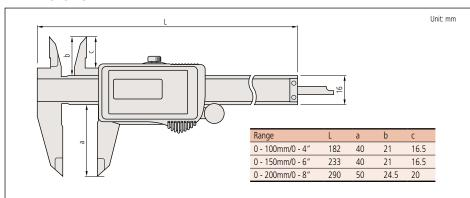
Range	Order No.	Depth bar	Fine adjustment
0 - 100mm	500-443	ø1.9mm rod	with thumb roller
0 - 100mm	500-453*	ø1.9mm rod	with thumb roller
0 - 150mm	500-444	Blade	with thumb roller
0 - 150mm	500-454*	Blade	with thumb roller
0 - 200mm	500-445	Blade	with thumb roller
0 - 200mm	500-455*	Blade	with thumb roller

500-444

Inch/Metric

Range	Order No.	Depth bar	Fine adjustment
0 - 4"	500-463	ø3/40" rod	with thumb roller
0 - 4"	500-473*	ø3/40" rod	with thumb roller
0 - 6"	500-464	Blade	with thumb roller
0 - 6"	500-474*	Blade	with thumb roller
0 - 8"	500-465	Blade	with thumb roller
0 - 8"	500-475*	Blade	with thumb roller

^{*}without SPC data output





^{*}without SPC data output


ABSOLUTE Coolant Proof Caliper


SERIES 500 — with Dust/Water Protection Conforming to IP67 Level

FEATURES

- Can be used in workshop conditions exposed to coolant, water, dust or oil.
- Easy to use no need to wipe or clean the scale.
- Advanced design styling.
- Incorporates absolute measurement system.
- Automatic power-on/off.
- Data output function.











(Refer to page VIII for details.)

(Refer to page VIII for details.)



(Refer to page VIII for details.)



500-712-10

(IP) 67



Built-in ABS (absolute) scale means that these calipers are ready to use immediately after poweron without origin resetting. It's as easy as vernier caliper measurements.



Certificate of inspection

		Inspection result/F	tésultats			
Product name/Désignation	Digimatic CaliperPied à coulisse Digimatic	Measuring length	Permissible values	Instrumental errors/Erro		
Model No /Modèle	CD-15P8	Position de mesure	Erreur admissible	External/External	internalfinterne	
Code No./ Référence	500-622	. 04	+0.01		-0.01	
Serial No./No. de série	03416811	- 0	10.03	0.00	_	
Measuring range/Capacité de mesure	0-150mm	- 50		0.00	0.01	
Minimum indication/Résolution	0.01mm	- 100	±0.02	-0.01	0.00	
Standard Temperature / Température de Référence	20°C	150 200	2002	-0.01	0.00	Unit:mm Unité:mm
QC Manager/Responsable Qualité Contri	on of gatibo	ф0.16	+0.0005 -0.0015	-	-	O III O III O
nspection standard : Mitutoyo standar	-	0			-	
Based on : JISB7507 1993.DIN962 199		2			_	
Traceable to: NMLJANST by JCSS No 0030,NIST via 821/268634-03, PTB via 3785 PTB 02 4340 PTB 03		4	±0.0010		-	
		6			-	Unitinoh
						Unité:inch

Measurement data output function is available with a waterresistant SPC cable.



Technical Data

±0.02mm (≤200mm), ±0.03mm (>200mm)

(excluding quantizing error) 0.01mm or .0005"/0.01mm

Repeatability: 0.01mm LCD

Scale type: ABSOLUTE electromagnetic linear encoder

Max. response speed: Unlimited

Battery: SR44 (1 pc.), 938882
Battery life: Approx. 3 years under normal use (1 year: over 300mm models)

Dust/Water protection level: IP67

Origin-set, Zero-setting, Automatic power on/off, Data output, inch/mm conversion (inch/mm models)

Alarm: Low voltage, Counting value composition error

Optional Accessories

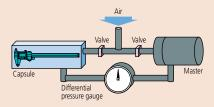
05CZA624: SPC cable with data switch (1m) **05CZA625**: SPC cable with data switch (2m)

02AZD790A: SPC cable for U-WAVE w/ data switch (160mm)



Air leakage detection system used for water-proof testing

Generally, air leakage tests are performed to evaluate water resistance. Testing begins by placing a measuring tool into the capsule. Next, air at the required test pressure is supplied to the capsule and the master capsule, then the valves are closed. If none of the air in the capsule seeps into the measuring tool, the capsule's air pressure will remain equal to that in the master, and the differential pressure gauge will continue to point to the center. However, if some air does seep into the measuring tool, it will create an air pressure difference that will be indicated by the differential pressure gauge. Thus, detection of air pressure differences is used as a criterion for judging leakage. Every single unit of ABS Coolant Proof caliper and Coolant Proof micrometer is tested this way to help ensure product quality.





IP66 protection level

Level 6: Dust-tight

No ingress of dust.

Level 6: Protected against powerful water jets. Water projected in powerful jets* against the enclosure from any direction shall have no

harmful effects.

*Size of direct jets: 12.5 mm (inner diameter) nozzle emitting a 100 kPa jet of water at 100 liters per minute for at least 3 minutes from a distance of approx. 3 meters.



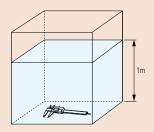
IP67 protection level

Level 6: Dust-tight

No ingress of dust.

Protected against the effects of temporary immersion in water. Level 7:

Ingress of water in quantities causing harmful effects shall not be possible when the enclosure is temporarily immersed 1 meter in water under standardized conditions of pressure and time (30 min.).



SPECIFICATIONS

Metric

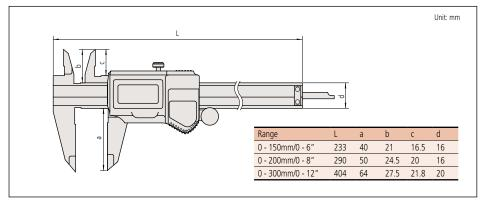
Range	Order No.	Depth bar	Fine adjustment	Remarks
0 - 150mm	500-702-10*	Blade	with thumb roller	_
0 - 150mm	500-712-10	Blade	with thumb roller	_
0 - 150mm	500-706-11*	Blade	_	_
0 - 150mm	500-716-11	Blade	_	_
0 - 150mm	500-709-11*	ø1.9mm rod	_	_
0 - 150mm	500-719-10	ø1.9mm rod	with thumb roller	_
0 - 150mm	500-721-10	Blade	with thumb roller	Carbide-tipped jaws for outside measurement
0 - 150mm	500-723-10	Blade	with thumb roller	Carbide-tipped jaws for outside and inside measurement
0 - 150mm	500-727-11	Blade	_	Carbide-tipped jaws for outside and inside measurement
0 - 200mm	500-703-10*	Blade	with thumb roller	_
0 - 200mm	500-713-10	Blade	with thumb roller	_
0 - 200mm	500-707-11*	Blade	_	_
0 - 200mm	500-717-11	Blade	_	_
0 - 200mm	500-722-10	Blade	with thumb roller	Carbide-tipped jaws for outside measurement
0 - 200mm	500-724-10	Blade	with thumb roller	Carbide-tipped jaws for outside and inside measurement
0 - 200mm	500-728-11	Blade	_	Carbide-tipped jaws for outside and inside measurement
0 - 300mm	500-714-10	Blade	with thumb roller	_
0 - 300mm	500-718-11	Blade	_	
0 - 300mm	500-704-10*	Blade	with thumb roller	_
0 - 300mm	500-708-11*	Blade	_	_

^{*}without SPC data output

Inch/Metric

Range	Order No.	Depth bar	Fine adjustment	Remarks
0 - 6"	500-752-10*	Blade	with thumb roller	_
0 - 6"	500-762-10	Blade	with thumb roller	_
0 - 6"	500-768-10*	ø3/40" rod	with thumb roller	_
0 - 6"	500-769-10	ø3/40" rod	with thumb roller	_
0 - 6"	500-731-10*	Blade	with thumb roller	Carbide-tipped jaws for outside measurement
0 - 6"	500-735-10	Blade	with thumb roller	Carbide-tipped jaws for outside measurement
0 - 6"	500-733-10*	Blade	with thumb roller	Carbide-tipped jaws for outside and inside measurement
0 - 6"	500-737-10	Blade	with thumb roller	Carbide-tipped jaws outside and inside measurement
0 - 8"	500-753-10*	Blade	with thumb roller	_
0 - 8"	500-763-10	Blade	with thumb roller	_
0 - 8"	500-732-10*	Blade	with thumb roller	Carbide-tipped jaws for outside measurement
0 - 8"	500-736-10	Blade	with thumb roller	Carbide-tipped jaws for outside measurement
0 - 8"	500-734-10*	Blade	with thumb roller	Carbide-tipped jaws for outside and inside measurement
0 - 8"	500-738-10	Blade	with thumb roller	Carbide-tipped jaws for outside and inside measurement
0 - 12"	500-764-10	Blade	with thumb roller	_
0 - 12"	500-754-10*	Blade	with thumb roller	_

^{*}without SPC data output



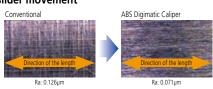


ABSOLUTE Digimatic Caliper

SERIES 500 — with Exclusive ABSOLUTE Encoder Technology

Mitutoyo's absolute Digimatic Caliper is the next generation of electronic calipers. It keeps track of its origin point once set. Whenever turned on, the large LCD screen displays the actual slider position ready to start measurement. No more repeated zero setting is necessary with absolute encoder technology as well as no no more concerns about overspeed errors.

High quality guide surface finish for smooth slider movement



FEATURES

- Large and clear LCD readout.
- The ZERO/ABS key allows the display to be Zero-Set at any slider position along the scale for comparison measurements. This switch will also allow return to the absolute (ABS) mode and display of the true position from the origin (usually jaws-closed point).
- Data Hold Unit (959143) is optional.
- Carbide-tipped jaw type calipers are also available.



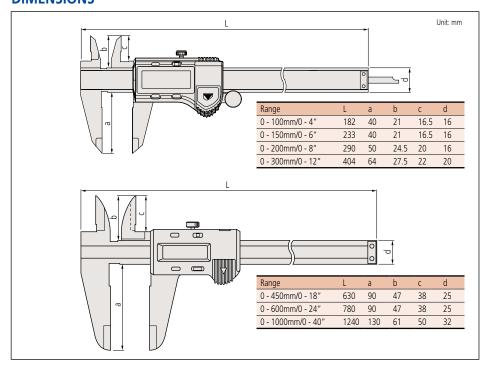
(Refer to page VIII for details.)



(Refer to page VIII for details.) *Up to 300mm/12" range models.



DIMENSIONS



Technical Data

Accuracy: ±0.02mm (≤200mm), ±0.03mm (≤300mm) ±0.05mm (≤600mm), ±0.07mm (≤1000mm)

(excluding quantizing error)

(excluding quantizing error)
Resolution: 0.01mm or .0005 "/0.01mm

Repeatability: 0.01mm Display: LCD

Scale type*: ABSOLUTE electrostatic linear encoder

Max. response speed: Unlimited Battery: SR44 (1 pc.), **938882**

Battery life: Approx. 3.5 years under normal use

Functions

Origin-set, Zero-setting, Data output, inch/mm conversion

(inch/mm models)

Alarm: Low voltage, Counting value composition error

Optional Accessories

959143: Data hold unit

959149: SPC cable with data switch (1m) **959150**: SPC cable with data switch (2m)

02AZD790C: SPC cable for U-WAVE w/ data switch (160mm)



SPECIFICATIONS

Metric

Range	Order No.	Depth bar	Fine adjustment	Remarks
0 - 100mm	500-150-20	ø1.9mm rod	with thumb roller	_
0 - 100mm	500-180-20*	ø1.9mm rod	_	_
0 - 150mm	500-151-20	Blade	with thumb roller	_
0 - 150mm	500-154-20	Blade	with thumb roller	Carbide-tipped jaws for outside measurement
0 - 150mm	500-155-20	Blade	with thumb roller	Carbide-tipped jaws for outside and inside measurement
0 - 150mm	500-158-20	ø1.9mm rod	with thumb roller	_
0 - 150mm	500-181-20*	Blade	_	_
0 - 200mm	500-152-20	Blade	with thumb roller	_
0 - 200mm	500-156-20	Blade	with thumb roller	Carbide-tipped jaws for outside measurement
0 - 200mm	500-157-20	Blade	with thumb roller	Carbide-tipped jaws for outside and inside measurement
0 - 200mm	500-182-20*	Blade	_	_
0 - 300mm	500-153	Blade	with thumb roller	_
0 - 450mm	500-500-10	_	_	_
0 - 600mm	500-501-10	_	_	_
0 - 1000mm	500-502-10	_	_	_

^{*}without SPC data output

Inch/Metric

Inch/Metric							
Range	Order No.	Depth bar	Fine adjustment	Remarks			
0 - 4"	500-170-20	ø3/40" rod	with thumb roller	_			
0 - 4"	500-195-20*	ø3/40" rod	with thumb roller	_			
0 - 6"	500-171-20	Blade	with thumb roller	_			
0 - 6"	500-174-20	Blade	with thumb roller	Carbide-tipped jaws for outside measurement			
0 - 6"	500-175-20	Blade	with thumb roller	Carbide-tipped jaws for outside and inside measurement			
0 - 6"	500-178-20	ø3/40" rod	with thumb roller	_			
0 - 6"	500-196-20*	Blade	with thumb roller	_			
0 - 6"	500-159-20*	Blade	with thumb roller	Carbide-tipped jaws for outside measurement			
0 - 6"	500-160-20*	Blade	with thumb roller	Carbide-tipped jaws for outside and inside measurement			
0 - 8"	500-172-20	Blade	with thumb roller	_			
0 - 8"	500-176-20	Blade	with thumb roller	Carbide-tipped jaws for outside measurement			
0 - 8"	500-177-20	Blade	with thumb roller	Carbide-tipped jaws for outside and inside measurement			
0 - 8"	500-197-20*	Blade	with thumb roller	_			
0 - 8"	500-163-20*	Blade	with thumb roller	Carbide-tipped jaws for outside measurement			
0 - 8"	500-164-20*	Blade	with thumb roller	Carbide-tipped jaws for outside and inside measurement			
0 - 12"	500-173	Blade	with thumb roller	_			
0 - 12"	500-167	Blade	with thumb roller	Carbide-tipped jaws for outside measurement			
0 - 12"	500-168	Blade	with thumb roller	Carbide-tipped jaws for outside and inside measurement			
0 - 12"	500-193*	Blade	with thumb roller	_			
0 - 12"	500-165*	Blade	_	Carbide-tipped jaws for outside measurement			
0 - 12"	500-166*	Blade	_	Carbide-tipped jaws for outside and inside measurement			
0 - 18"	500-505-10	_	_	_			
0 - 24"	500-506-10	_	_	_			
0 - 40"	500-507-10	_	_	_			

^{*}without SPC data output



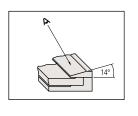



Vernier Caliper


SERIES 530 — Standard model


FEATURES


- Plain and basic design.
- Can measure outside and inside diameter (OD and ID), depth, and steps.
- The small vernier face angle (14°) provides easy reading.
- Different reading scales on vernier. (metric/inch and inch models only)
- Clamping screw atop the slider.
- Carbide-tipped jaw type calipers are also available.









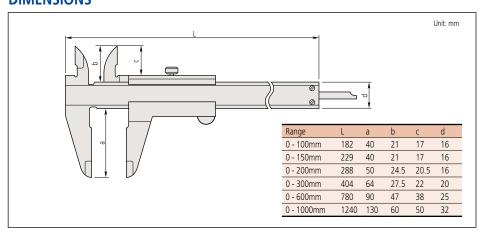




Carbide-tipped jaw type

Round depth bar type

DIMENSIONS



Technical Data

±0.05mm (≤200mm), ±0.08mm (≤300mm) ±0.10mm (≤600mm), ±0.15mm (≤1000mm)

High accuracy type: ±0.03mm (≤200mm), ±0.04mm (≤300mm) 0.05mm, 0.05mm (1/128") or .001" (1/128")

High accuracy type: 0.02mm or 0.02mm (.001")


Measurement Applications




OD measurement



ID measurement



Step measurement



Depth measurement

Technical DataAccuracy: ±0.05mm Graduation: 0.05mm



SPECIFICATIONS

Metric

Range	Order No.	Depth bar	Remarks
0 - 100mm	530-100	ø1.9mm rod	_
0 - 150mm	530-102	ø1.9mm rod	_
0 - 150mm	530-101	Blade	_
0 - 150mm	530-320	Blade	Carbide-tipped jaws for outside measurement
0 - 150mm	530-335	Blade	Carbide-tipped jaws for outside and inside measurement
0 - 150mm	530-122*	Blade	High accuracy model: ±0.03mm
0 - 200mm	530-108	Blade	_
0 - 200mm	530-321	Blade	Carbide-tipped jaws for outside measurement
0 - 200mm	530-123*	Blade	High accuracy model: ±0.03mm
0 - 300mm	530-109	Blade	_
0 - 300mm	530-322	Blade	Carbide-tipped jaws for outside measurement
0 - 300mm	530-124*	Blade	High accuracy model: ±0.04mm
0 - 600mm	530-501	_	_
0 - 1000mm	530-502	_	-

^{*}Graduation: 0.02mm

Metric/Incl	Metric/Inch with metric/inch double scale						
Range	Order No.	Depth bar	Inch graduation	Remarks			
0 - 150mm	530-104	Blade	1/128"	_			
0 - 150mm	530-316	Blade	1/128"	Clamping screw below the slider			
0 - 150mm	530-312*	Blade	.001"	High accuracy model: ±0.03mm			
0 - 200mm	530-114	Blade	1/128"	_			
0 - 200mm	530-118*	Blade	.001"	High accuracy model: ±0.03mm			
0 - 300mm	530-115	Blade	1/128"	_			
0 - 300mm	530-119*	Blade	.001"	High accuracy model: ±0.04mm			

^{*}Graduation: 0.02mm

Inch	with inch/inch double scale	
IIICII	WILLI ILICIVILICII UUUDIE SCALE	

Range	Order No.	Depth bar	Inch graduation	Remarks
0 - 6"	530-105	Blade	1/128"	_
0 - 8"	530-116	Blade	1/128"	_

Vernier Caliper

SERIES 536 — Parallax-Free Type

FEATURES

- Parallax-free vernier scales for easy and positive measurement.
- Can measure outside and inside diameter (OD and ID), depth, and steps.
- With clamping screw atop the slider.

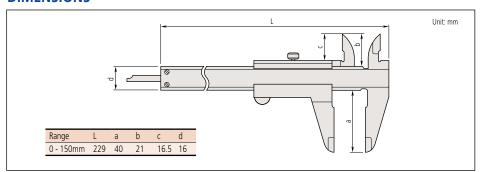
536-310

• Special model (Series 536) is designed for left-handed users.



Metric

Ra	ange	Order No.	Depth bar	Remarks
0	- 150mm	536-310	Blade	Left-handed type



Vernier Caliper

SERIES 532 — with Fine Adjustment

FEATURES

- Fine-adjustment aids slider positioning.
- Can measure outside and inside diameter (OD and ID), depth, and steps.



Technical Data

Accuracy: ±0.03mm (≤180mm), ±0.04mm (≤280mm) Graduation: 0.02mm, 0.02mm (.001") or .001" (1/128")

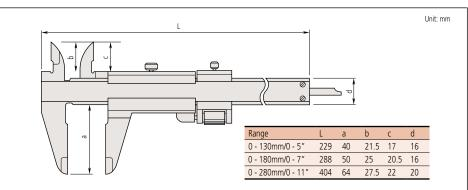
SPECIFICATIONS

Metric

Range	Order No.	Depth bar	Remarks
0 - 130mm	532-101	Blade	with fine adjustment
0 - 180mm	532-102	Blade	with fine adjustment
0 - 280mm	532-103	Blade	with fine adjustment

Metric/Inch with metric/inch double scale

Range	Order No.	Depth bar	Inch graduation	Remarks
0 - 130mm	532-119	Blade	.001"	with fine adjustment
0 - 180mm	532-120	Blade	.001"	with fine adjustment
0 - 280mm	532-121	Blade	001"	with fine adjustment



Vernier Caliper

SERIES 531 — with Thumb Clamp

FEATURES

- The slider moves only when the springloaded thumb grip is depressed.
- Can measure outside and inside diameter (OD and ID), depth, and steps.

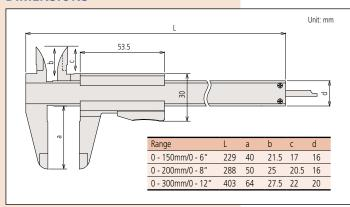
Technical DataAccuracy: Refer to the list of specifications.

Graduation: 0.05mm, 0.05mm (1/128") or .001" (1/128")

High accuracy type: 0.02mm or 0.02mm (.001")

Thumb grip

DIMENSIONS



SPECIFICATIONS

Metric							
Range	Order No.	Accuracy	Depth bar	Remarks			
0 - 150mm	531-101	±0.05mm	Blade	_			
0 - 200mm	531-102	±0.05mm	Blade	_			
0 - 300mm	531-103	±0.08mm	Blade	_			

^{*}Graduation: 0.02mm

Metric/Inch with metric/inch double scale						
Range	Range Order No.		Depth bar	Inch graduation	Remarks	
0 - 150mm	531-122	±0.05mm	Blade	1/128"	with inch/mm conversion label	
0 - 150mm	531-128*	±0.03mm	Blade	.001"	High accuracy model	
0 - 200mm	531-108	±0.05mm	Blade	1/128"	_	
0 - 200mm	0 - 200mm 531-129* ±0.03mm		Blade	.001"	High accuracy model	
0 - 300mm	531-109	±0.08mm	Blade	1/128"	_	
0 - 300mm	531-112*	±0.04mm	Blade	.001"	High accuracy model	

^{*}Graduation: 0.02mm

Vernier Caliper

SERIES 522 — Parallax-Free Type

Technical Data


Accuracy: Refer to the list of specifications.

Graduation: 0.05mm (1/128")

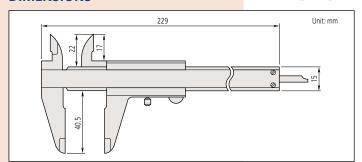
High accuracy type: 0.02mm (.001")

FEATURES

- The main and vernier scales are flush-fitted to eliminate parallax errors because of the diamond-shape (octagonal) cross section of the main scale.
- Can measure outside and inside diameter (OD and ID), depth, and steps.
- With locking screw below the slider.



DIMENSIONS



SPECIFICATIONS

Metric							
der No.	Accuracy	Depth bar	Remarks				
2-600	±0.05mm	Blade	_				
2-606*	±0.03mm	Blade	High accuracy model				
	2-600	2-600 ±0.05mm	2-600 ±0.05mm Blade				

*Graduation: 0.02mm

Metric/Inch with metric/inch double scale						
Range	nge Order No. Accuracy		Depth bar	Inch resolution	Remarks	
0 - 150mm	522-601	±0.05mm	Blade	1/128"	_	
0 - 150mm	522-602*	±0.03mm	Blade	.001"	High accuracy model	

^{*}Graduation: 0.02mm



ABSOLUTE Digimatic & Vernier Caliper

SERIES 550, 160 — with Nib Style Jaws

FEATURES

- The rounded faces of the jaws are ideal for accurate inside diameter (ID) measurement.
- Inside and outside measurements can be read directly from the upper and lower vernier scales (Series 160).
- Fine-adjustment type is available (Series 160).
- Parallax-free vernier scale type is available for easy and positive measurement (Series

Main scale graduations

• SPC output (Series 550).










(Refer to page VIII for details.)



SPECIFICATIONS

Metric	Digital model

Range*	Order No.	Accuracy	Remarks		
0 - 200mm (10 - 210mm)	550-301-10	±0.03mm	IP67		
0 - 300mm (10 - 310mm)	550-331-10	±0.04mm	IP67, with offset/preset function for easy inside measurement		
0 - 450mm (20 - 470mm)	550-203-10	±0.05mm	_		
0 - 600mm (20 - 620mm)	550-205-10	±0.05mm	_		
0 - 1000mm (20 - 1020mm)	550-207-10	±0.07mm	_		

^{*():} Inside measurement

Inch/Metric	Digital model

Range*	Order No.	Accuracy	Remarks
0 - 8" (.4" - 8.4")	550-311-10	±.0015"	IP67
0 - 12" (.4" - 12.4")	550-341-10	±.002"	IP67, with offset/preset function for easy inside measurement
0 - 18" (.5" - 18.5")	550-223-10	±.002"	_
0 - 24" (.5" - 24.5")	550-225-10	±.002"	_
0 - 40" (1" - 41")	550-227-10	±.003"	_

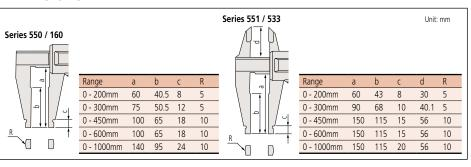
^{*():} Inside measurement

Metric with metric/metric double scale

Range*	Order No.	Accuracy	Remarks
0 (20) - 450mm	160-130	±0.10mm	_
0 (20) - 600mm	160-131	±0.10mm	_
0 (20) - 1000mm	160-132	±0.15mm	_

^{*():} Minimum dimension in inside measurement

DIMENSIONS



(excluding quantizing error for digital models)

Scale type*: ABSOLUTE electrostatic linear encoder Max. response speed*: Unlimited Battery*: SR44 (1 pc.), 938882

Battery life*: Approx. 3 years under normal use (1 year: 300mm models) (3.5 years: over 300mm models)

Dust/Water protection level*: IP67 (models up to 300mm) *Digital models **Analog models

Functions of Digital Model

Origin-set, Zero-setting, Data output, inch/mm conversion

(inch/mm models)

Low voltage, Counting value composition error

Optional Accessories for Digital Model

05CZA624: SPC cable with data switch (1m)* 05CZA625: SPC cable with data switch (2m)*

02AZD790A: SPC cable for U-WAVE w/ data switch (160mm)*

959143: Data hold unit

959149: SPC cable with data switch (1m) SPC cable with data switch (2m)

02AZD790C: SPC cable for U-WAVE w/ data switch (160mm)

*For IP67 models (up to 300mm)







Round surface of jaws for accurate CD measurement









(Refer to page VIII for details.)

Technical Data

Refer to the list of specifications. Accuracy:

(excluding quantizing error for digital models)

Resolution: 0.01mm or .0005"/0.01mm

Display: LCD

Scale type: ABSOLUTE electrostatic linear encoder

Max. response speed: Unlimited Battery: SR44 (1 pc.), **938882**Battery life: Approx. 3 years under normal use

(1 year: 300mm models) (3.5 years: over 300mm models)

Dust/Water protection level: IP67 (models up to 300mm)

Functions of Digital Model

Origin-set, Zero-setting, Data output, inch/mm conversion

(inch/mm models)

Low voltage, Counting value composition error Alarm:

ABSOLUTE Digimatic Caliper

SERIES 551, 533 — with Nib Style and Standard Jaws

FEATURES

- The rounded faces of the jaws are ideal for accurate inside diameter (ID) measurement.
- SPC output. (Series 551)
- Inside and outside measurements can be read directly from the upper and lower vernier scales (Series 533).





533-404

Optional Accessories for Digital Model

05CZA624: SPC cable with data switch (1m)* **05CZA625**: SPC cable with data switch (2m)*

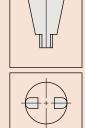
02AZD790A: SPC cable for U-WAVE w/ data switch (160mm)*

Data hold unit 959143:

SPC cable with data switch (1m) SPC cable with data switch (2m) 959149: 959150

02AZD790C: SPC cable for U-WAVE w/ data switch (160mm) *For IP67 models (up to 300mm)





Round surface of jaws for accurate CD measurement

SPECIFICATIONS

Metric _____ Digital model

Range*	Order No.	Accuracy	Remarks
0 - 200mm (10 - 210mm)	551-301-10	±0.03mm	IP67
0 - 300mm (10 - 310mm)	551-331-10	±0.04mm	IP67, with offset/preset function for easy inside measurement
0 - 500mm (20 - 520mm)	551-204-10	±0.06mm	_
0 - 750mm (20 - 770mm)	551-206-10	±0.06mm	_
0 - 1000mm (20 - 1020mm)	551-207-10	±0.07mm	_

^{*():} inside measurement

Inch/Metric Digital model

Range*	Order No.	Accuracy	Remarks
0 - 8" (.4" - 8.4")	551-311-10	±.0015"	IP67
0 - 12" (.4" - 12.4")	551-341-10	±.002"	IP67, with offset/preset function for easy inside measurement
0 - 20" (.5" - 20.5")	551-224-10	±.0025"	_
0 - 30" (.5" - 30.5")	551-226-10	±.0025"	_
0 - 40" (1" - 41")	551-227-10	±.003"	_

^{*():} inside measurement

Range*	Order No.	Accuracy	Remarks
0 (20) - 500mm	533-404	±0.10mm	_
0 (20) - 750mm	533-405	±0.12mm	_
0 (20) - 1000mm	533-406	±0.15mm	_

^{*():} inside measurement




Dial Caliper

SERIES 505

FEATURES

- Newly designed dial movement for ultra smooth sliding and high shock protection.
- Titanium coating is applied to the sliding surfaces to enhance the durability (except for 0 - 300mm and 0 - 12 " model). No wear over 100,000-time sliding test.
- Can measure outside and inside diameter (OD and ID), depth, and steps.
- Clamping screw atop the slider.
- Special models available with carbidetipped outside and inside jaws.





J		۲	CII	1	 	IU	IV	2
	N	lei	tric					

IVIETIT			4	r
Range	Order No.	Accuracy	Graduation	Remarks
0 - 100mm	505-680	±0.015mm	0.01mm, 1mm/rev	_
0 - 150mm	505-671 / 505-683*	±0.03mm	0.02mm, 2mm/rev	_
0 - 150mm	505-707	±0.03mm	0.02mm, 2mm/rev	Carbide-tipped jaws for outside measurement
0 - 150mm	505-711	±0.03mm	0.02mm, 2mm/rev	Carbide-tipped jaws for outside and inside measurement
0 - 150mm	505-681 / 505-685*	±0.02mm	0.01mm, 1mm/rev	_
0 - 200mm	505-672 / 505-684*	±0.03mm	0.02mm, 2mm/rev	_
0 - 200mm	505-682 / 505-686*	±0.03mm	0.01mm, 1mm/rev	_
0 - 300mm	505-673	±0.04mm	0.02mm, 2mm/rev	_

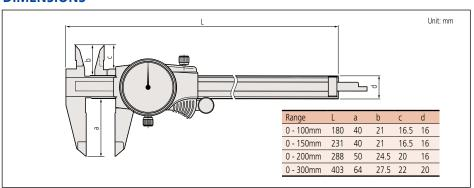
^{*}Silver cover type

lus ala	

Range	Order No.	Accuracy	Graduation	Remarks
0 - 4"	505-674	±.001"	.001", .1"/rev	_
0 - 6"	505-675 / 505-689*	±.001"	.001", .1"/rev	_
0 - 6"	505-708	±.001"	.001", .1"/rev	Carbide-tipped jaws for outside measurement
0 - 6"	505-712	±.001"	.001", .1"/rev	Carbide-tipped jaws for outside and inside measurement
0 - 8"	505-676 / 505-690*	±.002"	.001", .1"/rev	_
0 - 8"	505-709	±.002"	.001", .1"/rev	Carbide-tipped jaws for outside measurement
0 - 8"	505-713	±.002"	.001", .1"/rev	Carbide-tipped jaws for outside and inside measurement
0 - 12 "	505-720	±.002"	.001", .2"/rev	_
0 - 12 "	505-677*	±.002"	.001", .1"/rev	_
0 - 12"	505-721	±.002"	.001", .2"/rev	Carbide-tipped jaws for outside measurement
0 - 12"	505-710*	±.002"	.001", .1"/rev	Carbide-tipped jaws for outside measurement
0 - 12"	505-714*	±.002"	.001", .1"/rev	Carbide-tipped jaws for outside and inside measurement

^{*}Silver cover type

DIMENSIONS



Wear: 0µm

Wear: 4µm

Technical Data

Accuracy: Refer to the list of specifications. Dial reading: Refer to the list of specifications.

ABSOLUTE Coolant Proof Carbon Fiber Caliper

SERIES 552 — with Interchangeable Jaws








(Refer to page VIII for details.)

FEATURES

- The range of applications can be expanded by using interchangeable jaws (optional).
- Quick and easy exchanging of jaws due to the unique clamping mechanism. (A pair of clamping wheels is a standard accessory.)
- Provided with preset function for setting a desired starting point, which allows direct readout of offset measurements.
- SPC data output.



Technical Data

Accuracy: Refer to the list of specifications. (excluding quantizing error)

Resolution: 0.01mm or .0005"/0.01mm

Display: LCD

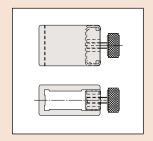
Scale type: ABSOLUTE electromagnetic linear encoder

Max. response speed: Unlimited Battery: SR44 (1 pc.), **938882**

Battery life: Approx. 5,000 hours in continuous use

Dust/Water protection level: IP66

Standard accessory: Jaw clamps (2 pcs.), 05GZA033



Functions

Origin-set, Zero-setting, Presetting, Offsetting, Data hold, Automatic power on/off, Data output, inch/mm conversion (inch/mm models)

Alarm: Low voltage, Counting value composition error

Optional Accessories

05CZA624: SPC cable with data switch (1m) **05CZA625**: SPC cable with data switch (2m)

02AZD790A: SPC cable for U-WAVE w/ data switch (160mm)

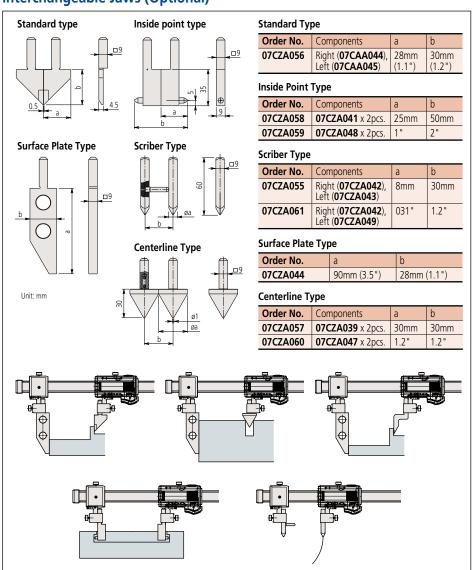


SPECIFICATIONS

Metric		
Range	Order No.	Accuracy
0 - 450mm	552-181-10	±0.04mm
0 - 600mm	552-182-10	±0.04mm
0 - 1000mm	552-183-10	±0.05mm
0 - 1500mm	552-184-10	±0.09mm
0 - 2000mm	552-185-10	±0.12mm

Inch/Metric							
Range	Order No.	Accuracy					
0 - 18"	552-191-10	±.002"					
0 - 24"	552-192-10	±.002"					
0 - 40"	552-193-10	±.002"					
0 - 60"	552-194-10	±.004"					
0 - 80"	552-195-10	±.005"					

Interchangeable Jaws (Optional)



ABSOLUTE Coolant Proof Carbon Fiber Caliper

SERIES 552

FEATURES

- Lightweight Digimatic Calipers that employ CFRP (Carbon Fiber Reinforced Plastics) in the beam and jaws.
- Highly durable and easy to handle.
- The range of applications can be expanded by using the optional attachments.
- Direct readout of inside measurements from the LCD. (Offset value can be set easily by using the Offset key.)
- Preset function for setting a desired starting point.
- SPC data output.
- Special model available with ceramic jaws suitable for measuring magnetic products.







(Refer to page VIII for details.)



SPECIFICATIONS

Metric

Range*	Order No. (standard / long jaws / ceramic jaws)	Accuracy (standard / long jaws / ceramic jaws)
0 (20) - 450mm	552-302-10 / 552-150-10 / 552-155-10	±0.04mm / ±0.06mm / ±0.04mm
0 (20) - 600mm	552-303-10 / 552-151-10 / 552-156-10	±0.04mm / ±0.06mm / ±0.04mm
0 (20) - 1000mm	552-304-10 / 552-152-10	±0.05mm / ±0.07mm
0 (20) - 1500mm	552-305-10 / 552-153-10	±0.09mm / ±0.11mm
0 (20) - 2000mm	552-306-10 / 552-154-10	±0.12mm / ±0.14mm

^{*():} Minimum dimension in inside measurement

Inch/Metric

Range*	Order No. (standard / long jaws / ceramic jaws)	Accuracy (standard / long jaws / ceramic jaws)
0 (.5") - 18"	552-312-10 / 552-160-10 / 552-165-10	±.002" / ±.0025" / ±.002"
0 (.5") - 24"	552-313-10 / 552-161-10 / 552-166-10	±.002" / ±.0025" / ±.002"
0 (1") - 40"	552-314-10 / 552-162-10	±.002" / ±.003"
0 (1") - 60"	552-315-10 / 552-163-10	±.004" / ±.0045"
0 (1") - 80"	552-316-10 / 552-164-10	±.005" / ±.0055"

^{*():} Minimum dimension in inside measurement

Technical Data

Refer to the list of specifications. Accuracy: (excluding quantizing error) 0.01mm or .0005"/0.01mm Resolution:

Display: LCD

Scale type: ABSOLUTE electromagnetic linear encoder

Max. response speed: Unlimited

Battery: SR44 (1 pc.), **938882**Battery life: Approx. 5,000 hours in continuous use

Dust/Water protection level: IP66

Functions

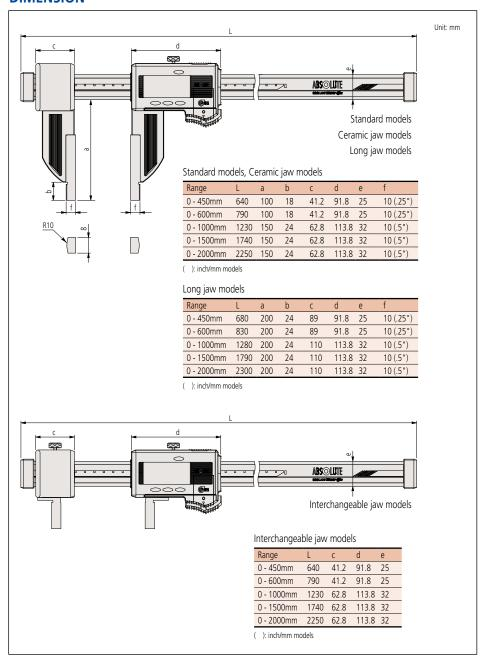
Origin-set, Zero-setting, Presetting, Offsetting, Data hold, Automatic power on/off, Data output, inch/mm conversion (inch/mm models)

Low voltage, Counting value composition error Alarm:

Optional Accessories

05CZA624: SPC cable with data switch (1m) **05CZA625**: SPC cable with data switch (2m)

02AZD790A: SPC cable for U-WAVE w/ data switch (160mm)





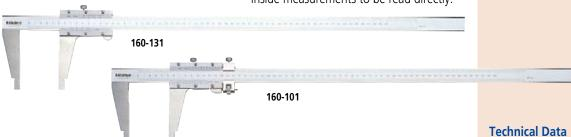


Vernier Caliper

SERIES 160 — with Nib Style Jaws and Fine Adjustment

FEATURES

- The jaws have round measuring faces for accurate inside diameater (ID) measurement.
- With fine adjustment (excepting **160-130/131/132/133/134**).
- The single main scale models feature an additional (offset) vernier scale to enable inside measurements to be read directly.



SPECIFICATIONS

Metric with inside measurement vernier scale

Range*	Order No.	Accuracy	Graduations	Remarks		
0 (20) - 450mm	160-130	±0.10mm	0.05mm	without fine adjustment		
0 (20) - 600mm	160-131	±0.10mm	0.05mm	without fine adjustment		
0 (20) - 1000mm	160-132	±0.15mm	0.05mm	without fine adjustment		
0 (20) - 1500mm	160-133	±0.22mm	0.05mm	without fine adjustment		
0 (20) - 2000mm	160-134	±0.28mm	0.05mm	without fine adjustment		

 $^{^{\}star}(\,$): Minimum dimension in ID measurement

Metric with inside measurement vernier scale

Range*	Order No.	Accuracy	Graduations	Remarks
0 (10) - 300mm	160-127	±0.04mm	0.02mm	_
0 (20) - 450mm	160-128	±0.05mm	0.02mm	_
0 (20) - 600mm	160-101	±0.05mm	0.02mm	_
0 (20) - 1000mm	160-104	±0.07mm	0.02mm	_
0 (20) - 1500mm	160-110	±0.1mm	0.02mm	_
0 (20) - 2000mm	160-113	±0.12mm	0.02mm	_

^{*():} Minimum dimension in ID measurement

Metric/Inch	with metric/inch double scale
I WELLICOLLICI	with metric/inch double scale

Range*	Order No.	Accuracy	Graduations	Remarks
0 (10) - 300mm	160-150	±0.04mm	0.02mm/.001"	+10mm/.394" to reading in inside measurement
0 (20) - 450mm	160-151	±0.05mm	0.02mm/.001"	+20mm/.787" to reading in inside measurement
0 (20) - 600mm	160-153	±0.05mm	0.02mm/.001"	+20mm/.787" to reading in inside measurement
0 (20) - 1000mm	160-155	±0.07mm	0.02mm/.001"	+20mm/.787" to reading in inside measurement
0 (20) - 1500mm	160-157	±0.1mm	0.02mm/.001"	+20mm/.787" to reading in inside measurement
0 (20) - 2000mm	160-159	±0.12mm	0.02mm/.001"	+20mm/.787" to reading in inside measurement

 $^{^{\}star}(\,$): Minimum dimension in ID measurement

Inch with inside measurement vernier scale

Range*	Order No.	Accuracy	Graduations	Remarks
0 (.3") - 12"	160-124	±.0015"	.001"	_
0 (.5") - 18"	160-116	±.002"	.001"	_
0 (.5") - 24"	160-102	±.002"	.001"	_
0 (1") - 40"	160-105	±.003"	.001"	_
0 (1") - 60"	160-111	±.004"	.001"	_
0 (1") - 80"	160-114	±.005"	.001"	_

 $^{*(\;\;)}$: Minimum dimension in ID measurement

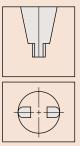
Inch/Metric with inch/metric double scale

Range*	Order No.	Accuracy	Graduations	Remarks
0 (.3") - 12"	160-125	±.0015"	.001"/0.02mm	+.3"/7.62mm to reading in inside measurement
0 (.5") - 18"	160-119	±.002"	.001"/0.02mm	+.5"/12.7mm to reading in inside measurement
0 (.5") - 24"	160-103	±.002"	.001"/0.02mm	+.5"/12.7mm to reading in inside measurement
0 (1") - 40"	160-106	±.003"	.001"/0.02mm	+1"/25.4mm to reading in inside measurement
0 (1") - 60"	160-112	±.004"	.001"/0.02mm	+1"/25.4mm to reading in inside measurement
0 (1") - 80"	160-115	±.005"	.001"/0.02mm	+1"/25.4mm to reading in inside measurement

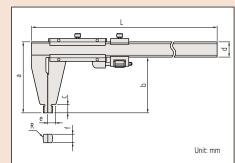
^{*():} Minimum dimension in ID measurement

Accuracy: Refer to the list of specifications. Graduation: Refer to the list of specifications.





Round-faced jaws for accurate ID



Range	L	a	b	С	d	е	f	R
0 - 300mm	445	95	25	12	20	10	3.8	R5
0 - 450mm	630	125	100	18	25	14.8	6	R10
0 - 600mm	780	125	100	18	25	14.8	6	R10
0 - 1000mm	1240	172	140	24	32	17	10	R10
0 - 1500mm	1800	212	180	30	32	19	10	R10
0 - 2000mm	2300	220	180	30	40	23	12	R10

Long Jaw Vernier Caliper

SERIES 534

534-110

FEATURES

• Long jaws for measuring hard-to-reach workpiece features.



SPECIFICATIONS

Metric with inside measurement vernier scale

Range*	Order No.	Accuracy	Graduation	Remarks
0 (10) - 300mm	534-109	±0.07mm	0.05mm	without fine adjustment
0 (20) - 500mm	534-110	±0.13mm	0.05mm	without fine adjustment

^{*():} Minimum dimension in inside measurement

Metric with inside measurement vernier scale

Range	*	Order No.	Accuracy	Graduation	Remarks
0 (10)	- 300mm	534-113	±0.04mm	0.02mm	_
0 (20)	- 500mm	534-114	±0.06mm	0.02mm	_
0 (20)	- 750mm	534-115	±0.08mm	0.02mm	_
0 (20)	- 1000mm	534-116	±0.10mm	0.02mm	_

 $[\]star$ (): Minimum dimension in inside measurement

Metric/Inch with metric/inch double scale

Range*	Order No.	Accuracy	Graduation	Remarks
0 (10) - 300mm	534-101	±0.07mm	0.05mm/ 1/128"	+10mm/.394" to reading in inside measurement
0 (10) - 300mm	534-105	±0.04mm	0.02mm/.001"	+10mm/.394" to reading in inside measurement
0 (20) - 500mm	534-102	±0.13mm	0.05mm/ 1/128"	+20mm/.787" to reading in inside measurement
0 (20) - 500mm	534-106	±0.06mm	0.02mm/.001"	+20mm/.787" to reading in inside measurement
0 (20) - 700mm	534-103	±0.16mm	0.05mm/ 1/128"	+20mm/.787" to reading in inside measurement
0 (20) - 700mm	534-107	±0.08mm	0.02mm/.001"	+20mm/.787" to reading in inside measurement
0 (20) - 1000mm	534-104	±0.20mm	0.05mm/ 1/128"	+20mm/.787" to reading in inside measurement
0 (20) - 1000mm	534-108	±0.10mm	0.02mm/.001"	+20mm/.787" to reading in inside measurement

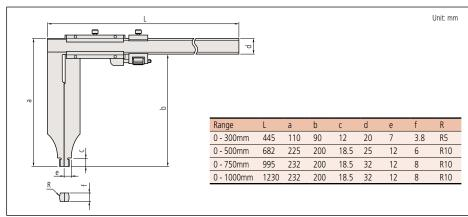
^{*():} Minimum dimension in inside measurement

Inch with inside measurement vernier scale

Range*	Order No.	Accuracy	Graduation	Remarks
0 (.3") - 12"	534-117	±.002"	.001"	_
0 (.8") - 20"	534-118	±.003"	.001"	_
0 (.8") - 30"	534-119	±.004"	.001"	_
0 (.8") - 40"	534-120	±.004"	.001"	_

^{*():} Minimum dimension in inside measurement

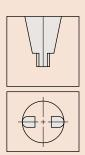
DIMENSIONS



Technical Data

Accuracy: Refer to the list of specifications. Graduation: Refer to the list of specifications.





Round-faced jaws for accurate ID measurement

Offset Caliper

SERIES 573, 536 — ABSOLUTE Digimatic and vernier type

FEATURES

- The beam-mounted jaw can be adjusted to facilitate measurement of stepped sections and hard-to-get-at workpiece features.
- With depth bar.
- SPC data output (Series 573).



SPECIFICATIONS

Metric	Digital model		
Range	Order No.	Accuracy	
0 - 150mm	573-601	±0.02mm	
0 - 150mm	573-611*	±0.02mm	
0 - 200mm	573-602	±0.02mm	
0 - 200mm	573-612*	±0.02mm	
0 - 300mm	573-604	±0.03mm	
0 - 300mm	573-614*	±0.03mm	

^{*}Without thumb roller

Metric

Range	Order No.	Accuracy
0 - 150mm	536-101	±0.05mm
0 - 200mm	536-102	±0.05mm
0 - 300mm	536-103	±0.08mm

Inch/Metric Digital model Range Order No. Accuracy 0 - 6" 573-701 ±.001" 0 - 8" 573-702 ±.001" 0 - 12 573-704 ±.0015





(Refer to page VIII for details.)





(Refer to page VIII for details.)

Technical Data

Refer to the list of specifications. Accuracy:

(excluding quantizing error for digital models)

Resolution*: 0.01mm or .0005 "/0.01mm

Graduation**: 0.05mm LCD

Scale type*: ABSOLUTE electromagnetic linear encoder

Max. response speed*: Unlimited

Functions of Digital Model

Origin-set, Zero-setting, Automatic power on/off, Data output, inch/mm conversion (inch/mm models)

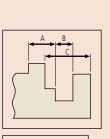
Low voltage, Counting value composition error

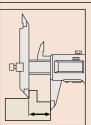
Optional Accessories for Digital Model

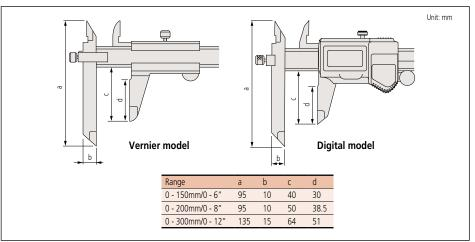
05CZA624: SPC cable with data switch (1m) **05CZA625**: SPC cable with data switch (2m)

02AZD790A: SPC cable for U-WAVE w/ data switch (160mm)









Offset Centerline Caliper

SERIES 536, 573 — ABSOLUTE Digimatic and vernier type





(Refer to page VIII for details.)





(Refer to page VIII for details.)

Technical Data

Refer to the list of specifications. Accuracy:

(excluding quantizing error for digital models)

Resolution*: 0.01mm or .0005"/0.01mm

Graduation**: 0.05mm Display*:

Scale type*: ABSOLUTE electromagnetic linear encoder

Max. response speed*: Unlimited
Battery*: SR44 (1 pc.), 938882
Battery life*: Approx. 3 years under normal use
(1 year: 310mm model)

Dust/Water protection level*: IP67
*Digital models **Analog models

Functions of Digital Model

Origin-set, Zero-setting, Automatic power on/off, Data output, inch/mm conversion (inch/mm models)

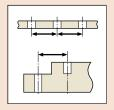
Low voltage, Counting value composition error

Optional Accessories for Digital Model

05CZA624: SPC cable with data switch (1m) **05CZA625**: SPC cable with data switch (2m)

02AZD790A: SPC cable for U-WAVE w/ data switch (160mm)






FEATURES

- Specially designed for hole center-tocenter measurements on the same, or
- Can also measure from an edge to a hole center.
- Hole diameter should be in the range 1.5mm - 10mm (.06" - .4").
- SPC data output (Series 573).



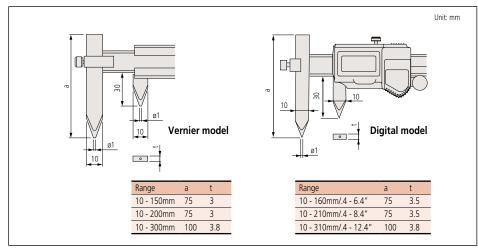


SPECIFICATIONS

Metric Digital model					
Range	Order No.	Accuracy			
10 - 160mm	573-605	±0.03mm			
10 - 160mm	573-615*	±0.03mm			
10 - 210mm	573-606	±0.03mm			
10 - 210mm	573-616*	±0.03mm			
10 - 310mm	573-608	±0.04mm			
10 - 310mm	573-618*	±0.04mm			

Range	Order No.	Accuracy
10 - 150mm	536-105	±0.05mm
10 - 200mm	536-106	±0.05mm
10 - 300mm	536-107	±0.08mm

Inch/Metric Digital model Range Order No. Accuracy .4 - 6.4" 573-705 ±.0015" .4 - 8.4" 573-706 ±.0015" .4 - 12.4" 573-708 ±.0015



ABSOLUTE Back-Jaw Centerline Caliper

SERIES 573 — Center-to-center & edge-to-center Types

FEATURES

- Specially designed to measure hole centerto-center or edge-to-center distances.
- Provided with jaws on the back of the slider, measurements can be read easily from above.
- Direct reading of pitch measurements is available due to the offset value setting
- SPC data output.





(Refer to page VIII for details.)







Refer to the list of specifications. Accuracy: (excluding quantizing error) 0.01mm or .0005"/0.01mm Resolution:

Display: ICD

Scale type*: ABSOLUTE electrostatic linear encoder

Max. response speed: Unlimited Battery: SR44 (1 pc.), **938882**

Battery: SR44 (1 pc.), **938882**Battery life: Approx. 3.5 years under normal use

Functions

Origin-set, Zero-setting, Automatic power on/off, Data output, inch/mm conversion (inch/mm models)

Low voltage, Counting value composition error

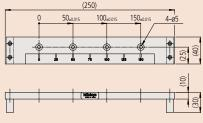
Optional Accessories

959143: Data hold unit

959149: SPC cable with data switch (1m) SPC cable with data switch (2m)

02AZD790C: SPC cable for U-WAVE w/ data switch (160mm)

05FAJ735: Centerline caliper inspection gage



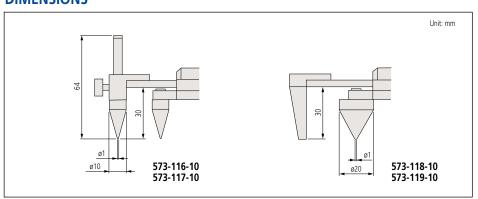




SPECIFICATIONS

Center-to-center distance type				
Range	Order No.	Accuracy		
10 - 200mm	573-116-10	±0.10mm		
10 - 300mm	573-117-10	±0.15mm		

Edge-to-center distance type				
Range	Order No.	Accuracy		
10 - 200mm	573-118-10	±0.10mm		
10 - 300mm	573-119-10	±0.15mm		





(Refer to page VIII for details.)





(Refer to page VIII for details.)

Technical Data

Refer to the list of specifications. Accuracy:

(excluding quantizing error for digital models)

Resolution*: 0.01mm or .0005"/0.01mm

Graduation**: 0.05mm LCD Display*:

Scale type*: ABSOLUTE electromagnetic linear encoder

Max. response speed*: Unlimited
Battery*: SR44 (1 pc.), 93882
Battery life*: Approx. 3 years under normal use
Dust/Water protection level*: IP67
*Digital models
**Analog models

Functions of Digital Model

Origin-set, Zero-setting, Automatic power on/off, Data output, inch/mm conversion (inch/mm models)

Low voltage, Counting value composition error

Optional Accessories for Digital Model

05CZA624: SPC cable with data switch (1m) **05CZA625**: SPC cable with data switch (2m)

02AZD790A: SPC cable for U-WAVE w/ data switch (160mm)



Point Caliper

SERIES 573, 536 — ABSOLUTE Digimatic and vernier type

FEATURES

- Narrow-tip jaws fit into very small grooves and tracks, making many previously difficult outside measurements far easier to obtain.
- With depth bar.
- SPC data output (Series 573).



SPECIFICATIONS

Metric Digital model				
Range	Order No.	Accuracy		
0 - 150mm	573-621	±0.02mm		
0 - 150mm	573-625	±0.02mm		
0 - 150mm	573-622*	±0.02mm		
0 - 150mm	573-626*	±0.02mm		

Order No.

536-121

Accuracy

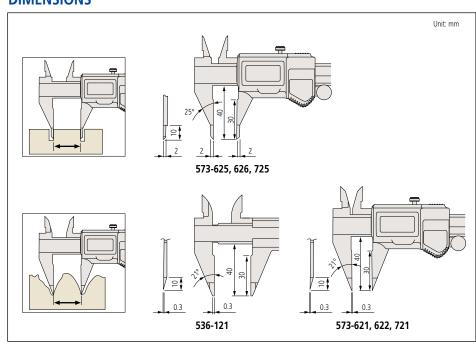
 $\pm 0.05 mm$

	igital model		Inch/Metric	 Digital model 	
	Order No.	Accuracy	Range	Order No.	Accura
m	573-621	±0.02mm	0 - 6"	573-721	±.001
m	573-625	±0.02mm	0 - 6"	573-725	±.001
m	573-622*	±0.02mm			

DIMENSIONS

*without thumb roller Metric

0 - 150mm






Blade Type Caliper

SERIES 573, 536 — ABSOLUTE Digimatic and vernier type

FEATURES

- The thin blade-type jaws fit into very small grooves and make previously difficult outside measurements far easier to obtain.
- The outside measuring faces are carbidetipped.
- With depth bar.
- SPC data output (Series 573).





0 - 6"

SPECIFICATIONS

Metric Digital model		
Range	Order No.	Accuracy
0 - 150mm	573-634	±0.02mm
0 - 150mm	573-635*	±0.02mm

nunge	Oraci itoi	7 iccuracy
0 - 150mm	573-634	±0.02mm
0 - 150mm	573-635*	±0.02mm
en dels anne elements and la co		

*without thumb roller

Metric	L

Range	Order No.	Accuracy
0 - 150mm	536-134	±0.05mm
0 - 200mm	536-135	±0.05mm
0 - 300mm	536-136	±0.08mm

Inch/Metric Digital model Order No. Range

573-734

Accuracy

±.001"



(Refer to page VIII for details.)





(Refer to page VIII for details.)

Technical Data

Accuracy: Refer to the list of specifications.

(excluding quantizing error for digital models)

Resolution*: 0.01mm or .0005 "/0.01mm

Graduation**: 0.05mm Display*: LCD

Scale type*: ABSOLUTE electromagnetic linear encoder

Max. response speed*: Unlimited
Battery*: SR44 (1 pc.), 93882
Battery life*: Approx. 3 years under normal use
DustWater protection level*: IP67
*Digital models **Analog models

Functions of Digital Model

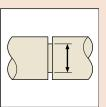
Origin-set, Zero-setting, Automatic power on/off, Data output, inch/mm conversion (inch/mm models) Low voltage, Counting value composition error

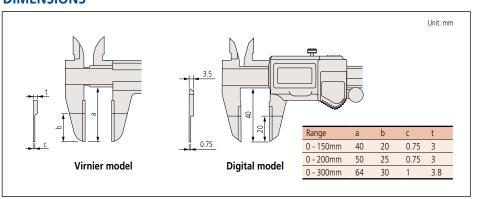
Optional Accessories for Digital Model

05CZA624: SPC cable with data switch (1m) **05CZA625**: SPC cable with data switch (2m)

02AZD790A: SPC cable for U-WAVE w/ data switch (160mm)







Neck Caliper

SERIES 573, 536 — ABSOLUTE Digimatic and vernier type



(Refer to page VIII for details.)





(Refer to page VIII for details.)

Technical Data

Refer to the list of specifications.

(excluding quantizing error for digital models)

Resolution*: 0.01mm or .0005"/0.01mm

Graduation**: 0.05mm Display*: LCD

Scale type*: ABSOLUTE electromagnetic linear encoder

Max. response speed*: Unlimited SR44 (1 pc.), **938882**

Battery life*: Approx. 3 years under normal use

Dust/Water protection level*: IP67
*Digital models **Analog models

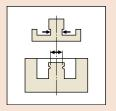
Functions of Digital Model

Origin-set, Zero-setting, Automatic power on/off, Data output, inch/mm conversion (inch/mm models)

Low voltage, Counting value composition error

Optional Accessories for Digital Model


05CZA624: SPC cable with data switch (1m) 05CZA625: SPC cable with data switch (2m) 02AZD790A: SPC cable for U-WAVE w/ data switch (160mm)




FEATURES

- Can measure wall thickness inside bores and recesses.
- SPC data output (Series 573).







Digital model

Accuracy

±.0015"

±.0015"

Order No.

573-751

573-752*

SPECIFICATIONS

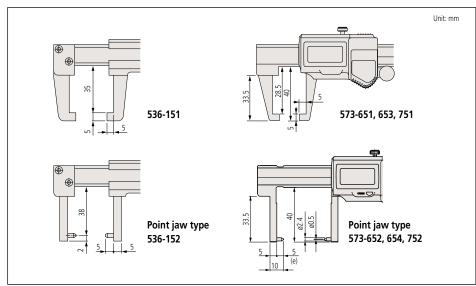
Metric Digital model				
Range	Order No.	Accuracy		
0 - 150mm	573-651	±0.03mm		
0 - 150mm	573-652*	±0.03mm		
0 - 150mm	573-653	±0.03mm		
0 - 150mm	573-654*	±0.03mm		

Order No.	Accuracy	Range
573-651	±0.03mm	0 - 6"
573-652*	±0.03mm	0 - 6"
573-653	±0.03mm	*Point type
573-654*	±0.03mm	

Inch/Metric

Range	Order No.	Accuracy
0 - 150mm	536-151	±0.05mm
0 - 150mm	536-152*	±0.05mm

^{*}Point type





^{*}Point type 573-653, 573-654: without thumb roller

ABSOLUTE Inside Caliper

SERIES 573, 536 — Knife-edge/Inside Groove/Point Jaw Type

FEATURES

Knife-edge type

• Specially designed for inside measurements in hard-to-reach places.

• SPC data output (Series 573).





(Refer to page VIII for details.)







SPECIFICATION	ONS -	-	
Metric	igital model		
Range	Order No.	Accuracy	Remarks
10 - 200mm	573-642	±0.05mm	Knife-edge type, Measurable min. hole diameter: ø10mm
10 - 200mm	573-643*	±0.05mm	Knife-edge type, Measurable min. hole diameter: ø10mm
10 - 160mm	573-645	±0.05mm	Inside groove type, Measurable min. hole diameter: ø10mm

±0.05mm

±0.03mm

±0.03mm

20 - 170mm *without thumb roller

10 - 160mm

20 - 170mm

Inch/Metric	Digital mode

573-647*

573-646

573-648*

Range	Order No.	Accuracy Remarks	
.4" - 8"	573-742	±.002"	Knife-edge type, Measurable min. hole diameter: ø.4"
.4" - 6"	573-745	±.002"	Inside groove type, Measurable min. hole diameter: ø.4"
.8" - 6"	573-746	±.0015"	Point jaw type, Measurable min. hole diameter: ø.8"

Inside groove type, Measurable min. hole diameter: ø10mm

Point jaw type, Measurable min. hole diameter: ø20mm

Point jaw type, Measurable min. hole diameter: ø20mm

Metric

Range	Order No.	Accuracy	Remarks
10 - 200mm	536-142	±0.12mm	Knife-edge type, Measurable min. hole diameter: ø10mm
10 - 150mm	536-145	±0.05mm	Inside groove type, Measurable min. hole diameter: ø10mm
20 - 150mm	536-146	±0.05mm	Point jaw type, Measurable min. hole diameter: ø20mm
30 - 300mm	536-147	±0.08mm	Point jaw type, Measurable min. hole diameter: ø30mm
70 - 450mm	536-148	±0.10mm	Point jaw type, Measurable min. hole diameter: ø70mm
70 - 600mm	536-149	±0.12mm	Point jaw type, Measurable min. hole diameter: ø70mm

Technical Data

Refer to the list of specifications. Accuracy:

(excluding quantizing error for digital models)
Resolution*: 0.01mm or .0005 "/0.01mm

(Refer to page VIII for details.)

Graduation**: 0.05mm Display*: LCD

Scale type*: ABSOLUTE electromagnetic linear encoder

Max. response speed*: Unlimited Battery*: SR44 (1 pc.), **938882** Battery life*: Approx. 3 years under normal use

Dust/Water protection level*: IP67

*Digital models **Analog models

Functions of Digital Model

Origin-set, Zero-setting, Automatic power on/off, Data output, inch/mm conversion (inch/mm models)

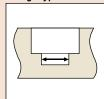
Low voltage, Counting value composition error

Optional Accessories for Digital Model

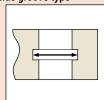
05CZA624: SPC cable with data switch (1m) **05CZA625**: SPC cable with data switch (2m)

02AZD790A: SPC cable for U-WAVE w/ data switch (160mm)

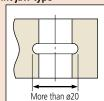
Knife-edge type

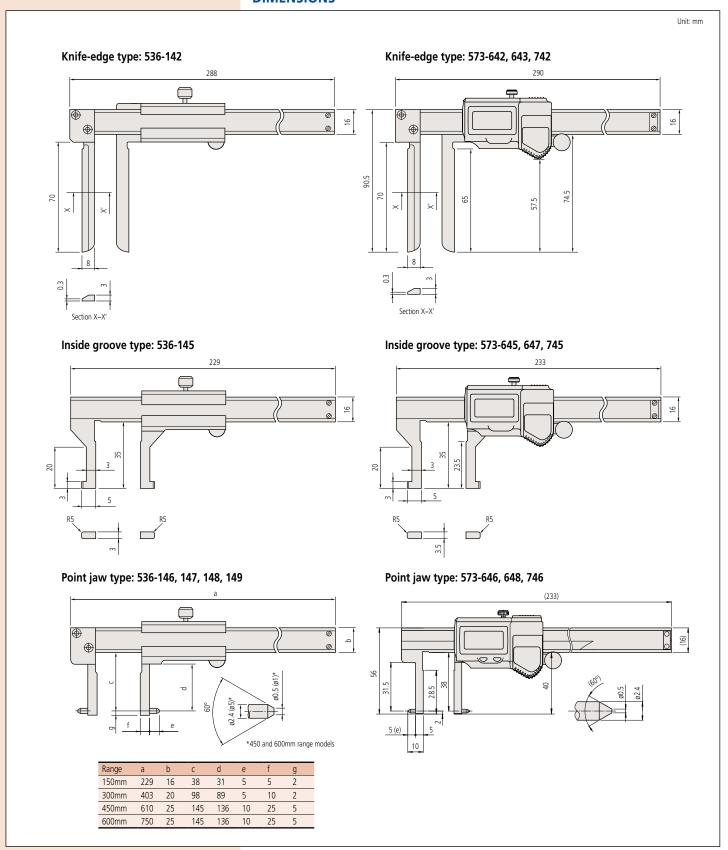


Inside groove type



Point jaw type







Tube Thickness Caliper

SERIES 573, 536 — ABSOLUTE Digimatic and vernier type

FEATURES

- The beam-mounted jaw is a round bar that facilitates measurements of tube wall
- SPC data output (Series 573).



SPECIFICATIONS

Metric Digital model		
Range	Order No.	Accuracy
0 - 150mm	573-661	±0.05mm
0 - 150mm	573-662*	±0.05mm

Range 0 - 6"

Inch/Metric

Digital model

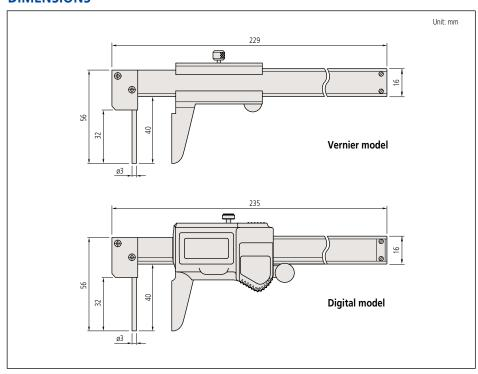
Order No. Accuracy ±.002" 573-761

*without thumb roller

Metric

Range	Order No.	Accuracy
0 - 150mm	536-161	±0.05mm

DIMENSIONS







(Refer to page VIII for details.)



Technical Data

Accuracy: Refer to the list of specifications.

(excluding quantizing error for digital models)

Resolution*: 0.01mm or .0005 "/0.01mm

Graduation**: 0.05mm Display*: LCD

Scale type*: ABSOLUTE electromagnetic linear encoder

Max. response speed*: Unlimited

Battery: SR44 (1 pc.), 938882
Battery life*: Approx. 3 years under normal use
Dust/Water protection level*: IP67
*Digital models **Analog models

Functions of Digital Model

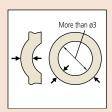
Origin-set, Zero-setting, Automatic power on/off, Data output, inch/mm conversion (inch/mm models)
Alarm: Low voltage, Counting value composition error

Optional Accessories for Digital Model

05CZA624: SPC cable with data switch (1m) **05CZA625**: SPC cable with data switch (2m)

02AZD790A: SPC cable for U-WAVE w/ data switch (160mm)






Hook Type Vernier Caliper

SERIES 536

FEATURES

• Can measure width of grooves and lands inside bores and recesses.



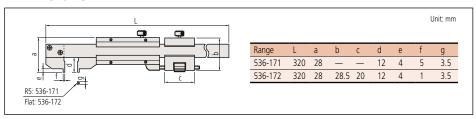
SPECIFICATIONS

Metric

Range*	Order No.	Accuracy	Remarks
0 (10) - 200mm	536-171	±0.03mm	_
0 (2) - 200mm	536-172	±0.03mm	with fine adjustment

^{*():} Minimum dimension in inside measurement

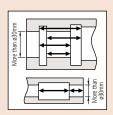
DIMENSIONS



Technical Data

Accuracy: ±0.03mm Graduation: 0.02mm





Technical Data

Accuracy: ±0.05mm Graduation: 0.05mm




Swivel Vernier Caliper

SERIES 536 — Moving Jaw type

FEATURES

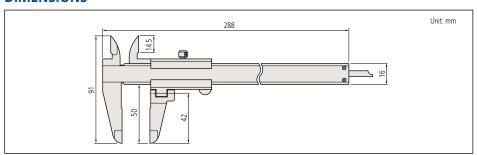
• The moving jaw can be rotated to measure • With depth bar. sectioned shafts.



SPECIFICATIONS

Metric

Range	Order No.	Accuracy
0 - 200mm	536-212	±0.05mm



ABSOLUTE Low Force Caliper

SERIES 573

FEATURES

 Due to the low measuring force these calipers are ideal for measuring elastic workpieces such as plastic parts and rubber parts that standard calipers cannot measure accurately.

• SPC data output.



SPECIFICATIONS

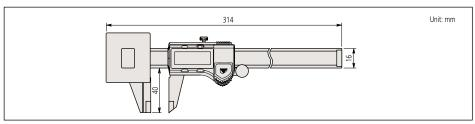
Motric

Metric —		
Range	Order No.	Accuracy
0 - 180mm	573-191-20	±0.05mm

Inch/Metric

R	ange	Order No.	Accuracy
0	- 7"	573-291-20	±.002"

DIMENSIONS



ABSOLUTE Snap Caliper

SERIES 573

FEATURES

 The ABSOLUTE Digimatic snap caliper features a spring-loaded mechanism to allow quick and efficient GO/NO-GO inspection for mass production parts.

• SPC data output.



SPECIFICATIONS

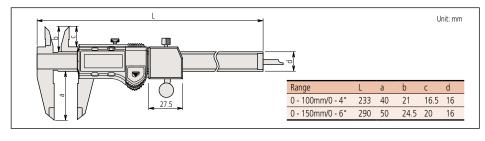
Matuia

Metric		
Range	Order No.	Accuracy
0 - 100mm	573-181-20	±0.02mm
0 - 150mm	573-182-20	±0.02mm

Inch/Metric

Range	Order No.	Accuracy
0 - 4"	573-281-20	±.001"
0 - 6"	573-282-20	±.001"

DIMENSIONS





ABSOLUTE®
Absolute System Patented by MITUTOYO

(Refer to page VIII for details.)

Technical Data

Accuracy: Refer to the list of specifications. (excluding quantizing error)

Resolution: 0.01mm or .0005 "/0.01mm

Display: ICD

Scale type*: ABSOLUTE electrostatic linear encoder Measuring force: 0.49N to 0.98N (50gf to 100gf)

Jaw retraction: 0.3mm Max. response speed: Unlimited Battery: SR44 (1 pc.), **938882**

Battery life: Approx. 3.5 years under normal use

Functions

Origin-set, Zero-setting, Automatic power on/off, Data output, inch/mm conversion (inch/mm models)
Alarm: Low voltage, Counting value composition error

Optional Accessories

959143: Data hold unit

959149: SPC cable with data switch (1m) SPC cable with data switch (2m)

02AZD790C: SPC cable for U-WAVE w/ data switch (160mm)





A consistently low measuring force can be guaranteed by only taking measurements when the pointer is

between the two fiducial lines.

Measurement procedure





(Refer to page VIII for details.)

Technical Data

Accuracy: Refer to the list of specifications. (excluding quantizing error)
Resolution: 0.01mm or .0005"/0.01mm

Repeatability: 0.01mm Display: LCD

Scale type*: ABSOLUTE electrostatic linear encoder Measuring force: 7N to 14N (700gf to 1400gf)

Jaw retraction: 2mm
Max. response speed: Unlimited
Battery: SR44 (1 pc.), 938882

Battery: SR44 (1 pc.), **938882**Battery life: Approx. 3.5 years under normal use

Functions

Origin-set, Zero-setting, Automatic power on/off, Data output, inch/mm conversion (inch/mm models)
Alarm: Low voltage, Counting value composition error

Optional Accessories

959143: Data hold unit

959149: SPC cable with data switch (1m) **959150**: SPC cable with data switch (2m)

02AZD790C: SPC cable for U-WAVE w/ data switch (160mm







(Refer to page VIII for details.)





(Refer to page VIII for details.)

Technical Data

Refer to the list of specifications. Accuracy:

(excluding quantizing error for digital models)
Resolution*: 0.01mm or .0005"/0.01mm

Graduation**: 0.05mm LCD Display*:

Scale type*: ABSOLUTE electromagnetic linear encoder

Max. response speed*: Unlimited
Battery*: SR44 (1 pc.), 938882
Battery life*: Approx. 3 years under normal use (1 year: over 300mm model)

Dust/Water protection level*: IP67
*Digital models **Analog models

Functions

Origin-set, Zero-setting, Automatic power on/off, Data output, inch/mm conversion (inch/mm models)

Low voltage, Counting value composition error

Optional Accessories

05CZA624: SPC cable with data switch (1m) **05CZA625**: SPC cable with data switch (2m)

02AZD790A: SPC cable for U-WAVE w/ data switch (160mm)

Scribing Caliper

SERIES 573, 536 — ABSOLUTE Digimatic and vernier type

FEATURES

- The carbide-tipped jaws facilitate fine scribing on workpiece.
- With depth bar.
- SPC data output (Series 573).

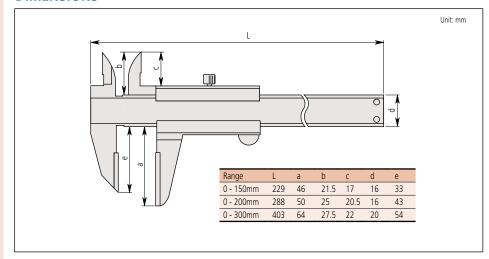


SPECIFICATIONS

Metric	Digital model	
Range	Order No.	Accuracy
0 - 150mm	573-676	±0.02mm
0 - 200mm	573-677	±0.02mm
0 - 300mm	573-679	±0.03mm

Metric

Range	Order No.	Accuracy
0 - 150mm	536-221	±0.05mm
0 - 200mm	536-222	±0.05mm
0 - 300mm	536-223	±0.08mm



Plastic Caliper

SERIES 700 — Digital Caliper for DIY

FEATURES

- Plastic construction for lightweight use.
- Ideal for use in laboratory, wood-shop, nursery, doctor's surgery, office, etc.



SPECIFICATIONS

Metric		
Range	Order No.	Accuracy
0 - 150mm	700-127	±0.2mm
0 - 150mm	700-128*	±0.5mm

Range	Order No.	Accuracy
0 - 150mm	700-127	±0.2mm
0 - 150mm	700-128*	±0.5mm

÷0	41 4			to state		
*Deep	throat	type	without	inside	measuring	jaws.

Inch/Metric

Range	Order No.	Accuracy
0 - 6"	700-126	±.008"

Technical Data

Accuracy: Refer to the list of specifications. (excluding quantizing error)

Resolution: 0.1mm or .001"/0.1mm

Display: LCD

Scale the Classical in the list of specifications.

Display. LCD
Scale type: Electrostatic linear encoder
Max. response speed: 1800mm/s
Battery: SR44 (1 pc.), **938882**Battery life: Approx. 2 years under normal use

Zero-setting, Power on/off

Low voltage, Counting value composition error Alarm:





